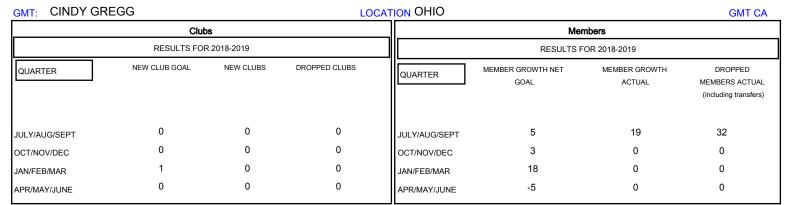
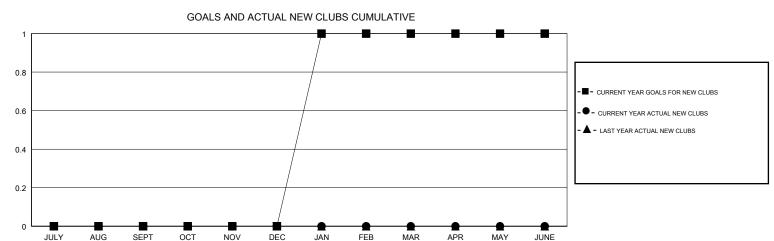


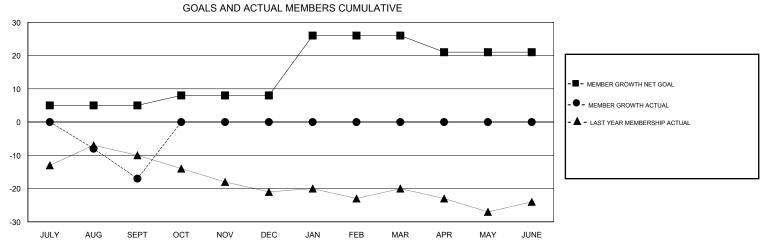
## MONTHLY MEMBERSHIP PROGRESS REPORT

## District 13 OH7

Results as of: 09/30/2018







DROPPED CLUBS: 0		10 CLUBS OF 55 ADDED 1 OR MORE NEW MEMBERS	GENDER DISTRIBUTION           MALE         989 (67.60%)           FEMALE         474 (32.40%)	
DROPPED MEMBERS			Women Percentage Fiscal Year Goal: 33%	
DECEASED	10	CLICK HERE FOR CUMULATIVE MEMBERSHIP DATA	TOTAL FAMILY UNIT MEMBERS	345
CLUB CANCELLED	0			173
OTHER	22		FAMILY MEMBERS PAYING HALF 1  DUES	
TOTAL	32			